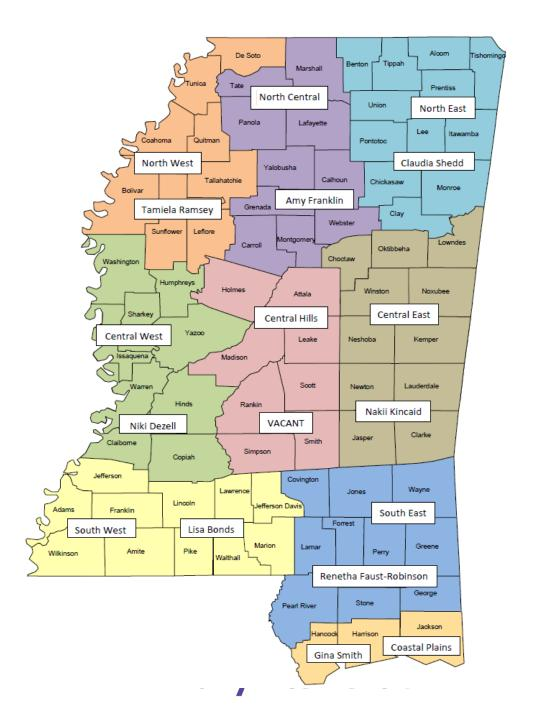
Annual Performance Report (APR) Local El Programs FFY 2022



Annual Performance Report (APR) FFY 2022 Local El Programs



Understanding the Annual Performance Report (APR)

- The APR is completed each year to summarize performance on indicators using data from the past FFY (Federal Fiscal Year)
 - Federal Fiscal Years run from July 1 to June 30.
 - Federal Fiscal Years are named for the calendar year in which they start (i.e., FFY2022 covers July 1, 2022 through June 30, 2023.)
- The key indicators focus on:
 - <u>Compliance</u> with timelines in IDEA (i.e., timely IFSP development, timely services, and timely transition). Targets are 100%.

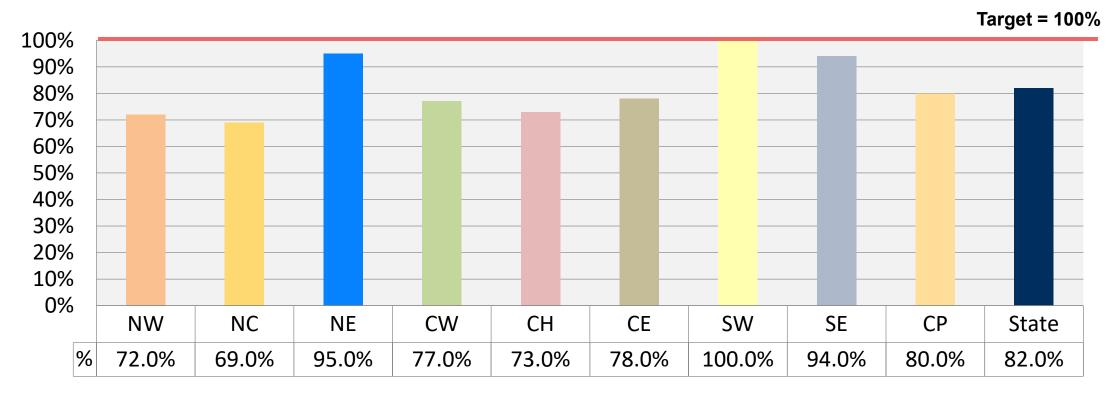
First Steps

• <u>Results</u> on important outcomes for children and families (e.g., services in natural environments, child outcomes, family outcomes). Targets are set by the state, with stakeholder input.

Indicator 1: Timely Services



Percent of infants and toddlers with Individual Family Service Plans (IFSPs) who receive the early intervention services on their IFSPs in a timely manner



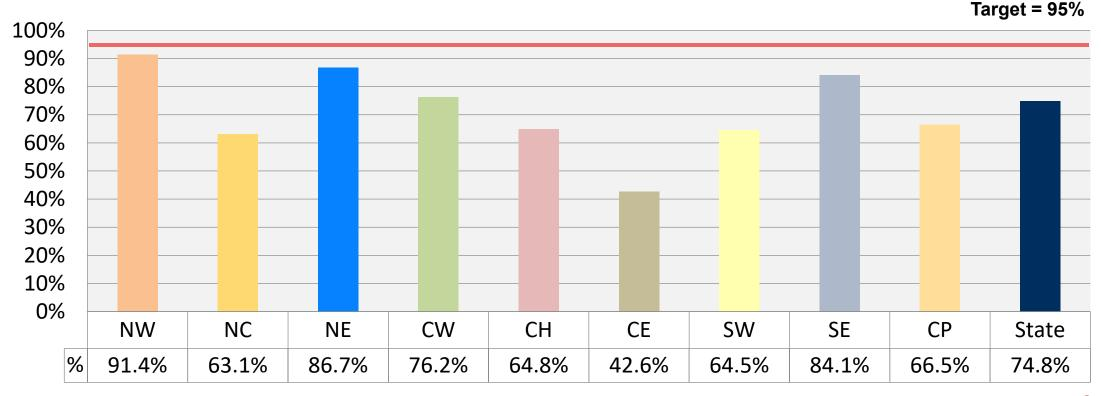
FFY 2022 Local Early Intervention Program Data



Indicator 2: Natural Environments



Percent of infants and toddlers with IFSPs who primarily receive their early intervention services in their home or community-based settings



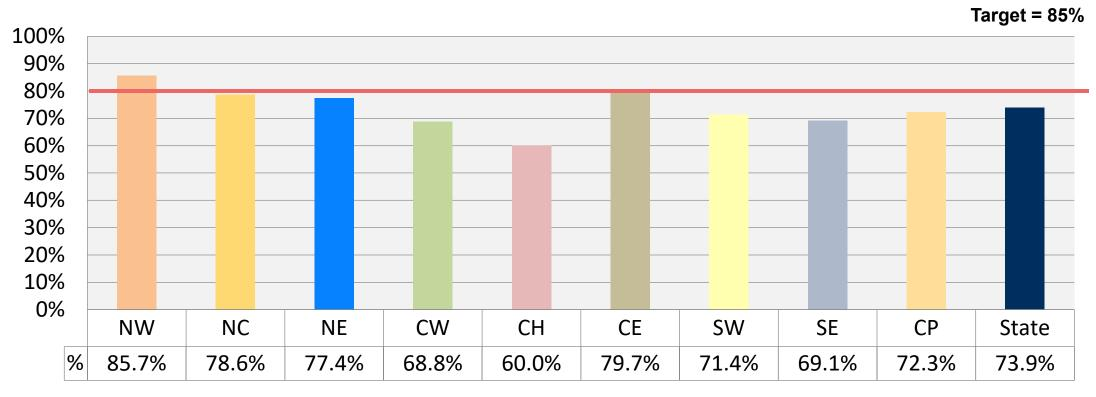
FFY 2022 Local Early Intervention Program Data



Indicator 3A1: Child Outcomes



Percent of infants and toddlers with IFSPs who demonstrate <u>growth</u> on their <u>positive social-emotional skills</u> (social relationships)



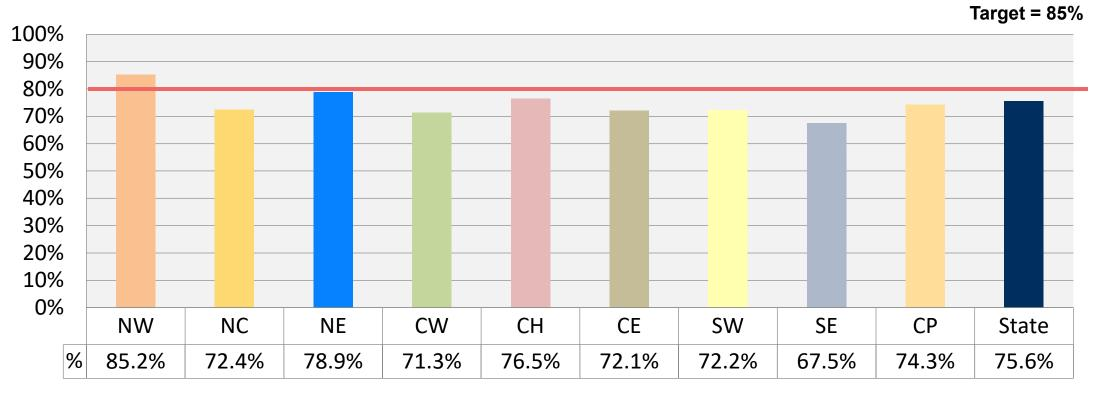
FFY 2022 Local Early Intervention Program Data



Indicator 3B1: Child Outcomes



Percent of infants and toddlers with IFSPs who demonstrate <u>growth</u> on their <u>acquisition</u> and use of knowledge and skills (early language/communication)



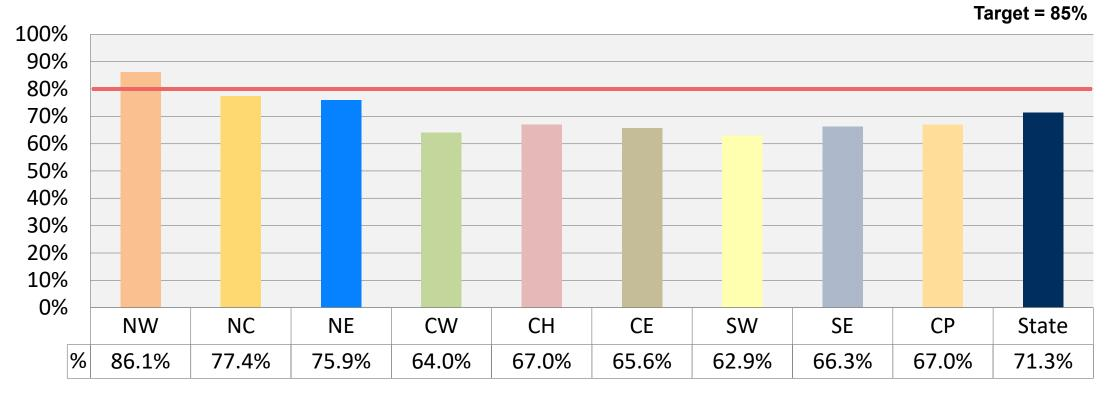
FFY 2022 Local Early Intervention Program Data



Indicator 3C1: Child Outcomes



Percent of infants and toddlers with IFSPs who demonstrate <u>growth</u> on their <u>use of appropriate behaviors to meet their needs</u>



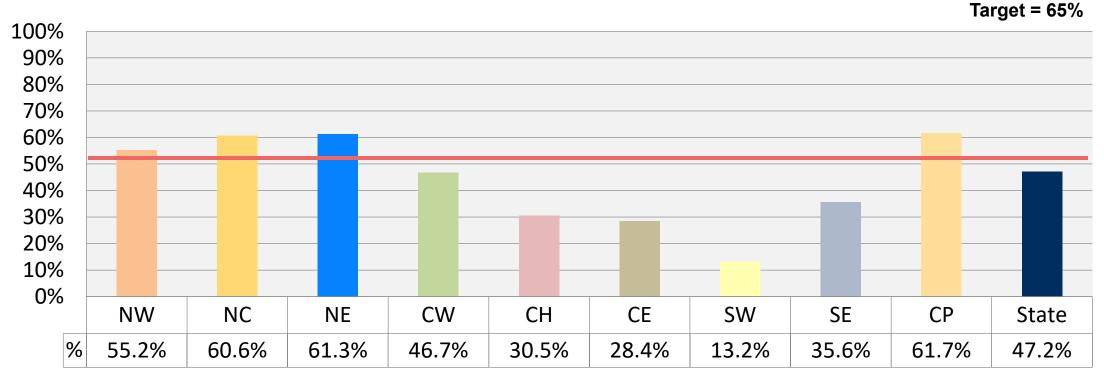
FFY 2022 Local Early Intervention Program Data



Indicator 3A2: Child Outcomes



Percent of infants and toddlers with IFSPs who <u>exited at/near age expectations</u> on their <u>positive social-emotional skills</u> (social relationships)



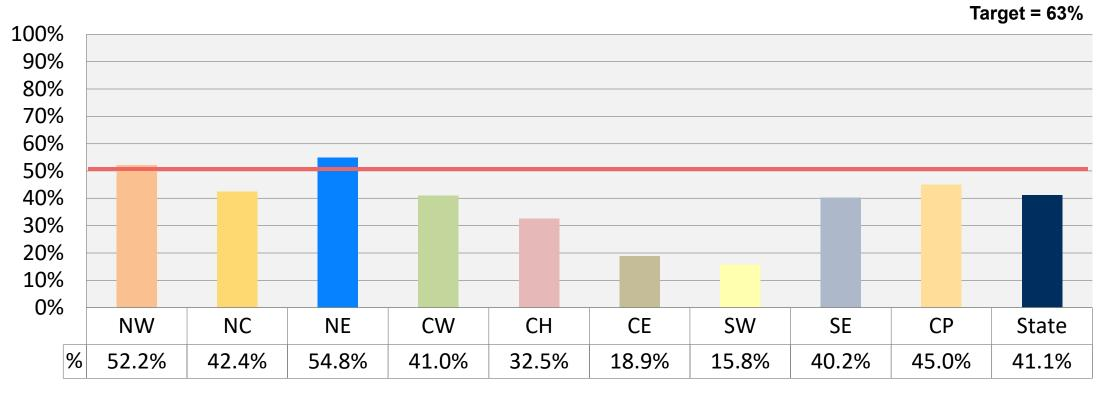
FFY 2022 Local Early Intervention Program Data



Indicator 3B2: Child Outcomes



Percent of infants and toddlers with IFSPs who <u>exited at/near age expectations</u> on their <u>acquisition and use of knowledge and skills</u> (early language/communication)



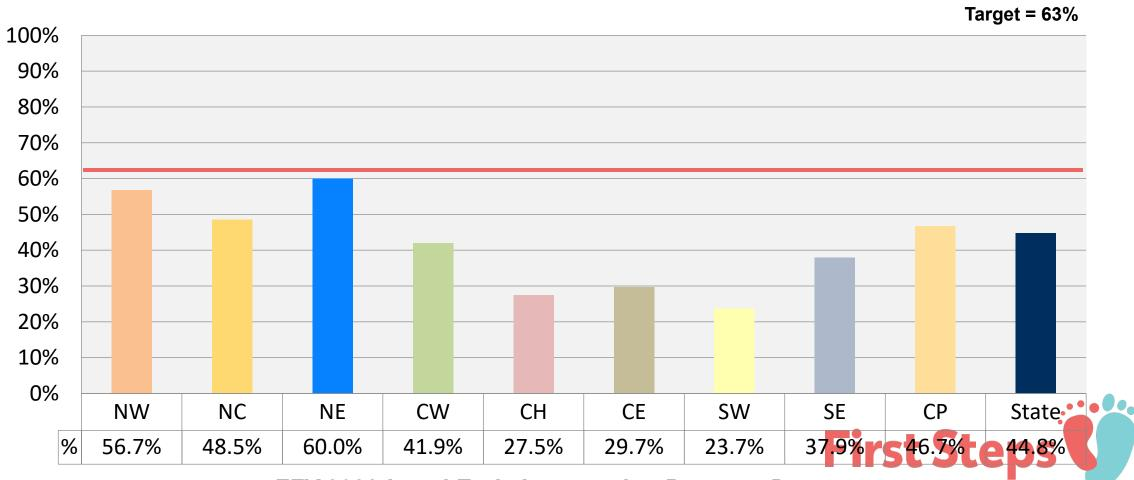
FFY 2022 Local Early Intervention Program Data



Indicator 3C2: Child Outcomes



Percent of infants and toddlers with IFSPs who <u>exited at/near age expectations</u> on their <u>use of appropriate behaviors to meet their needs</u>

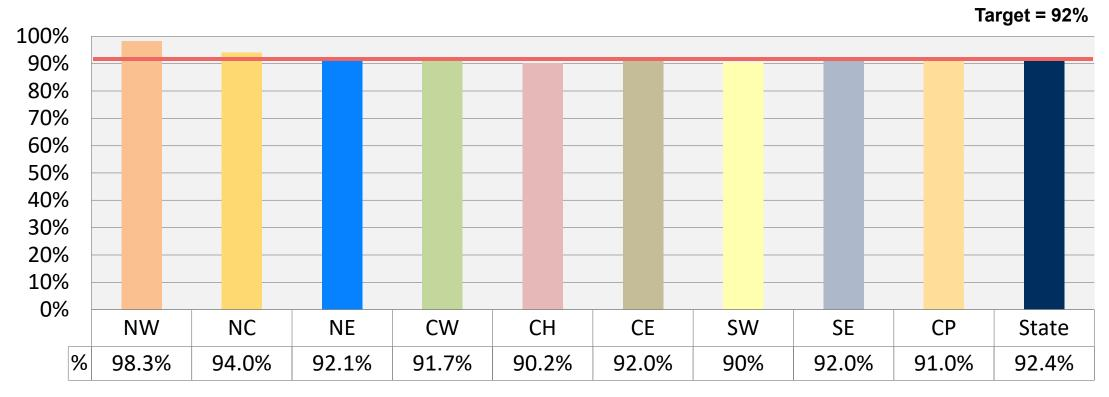


FFY 2022 Local Early Intervention Program Data Early Intervention

Indicator 4A: Family Outcomes



Percent of families participating in Part C who report that early intervention services have helped the family know their rights



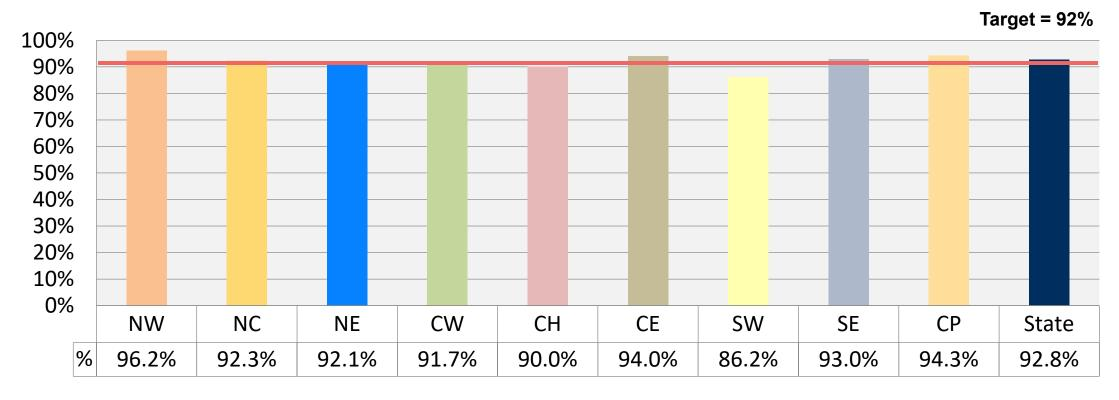
FFY 2022 Local Early Intervention Program Data



Indicator 4B: Family Outcomes



Percent of families participating in Part C who report that early intervention services have helped the family <u>effectively communicate their children's needs</u>



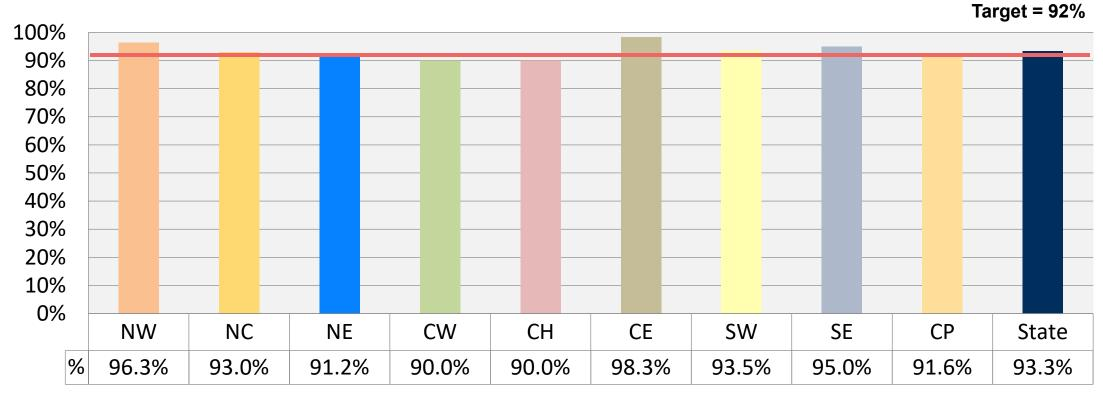
FFY 2022 Local Early Intervention Program Data



Indicator 4C: Family Outcomes



Percent of families participating in Part C who report that early intervention services have helped the family <u>help their children develop and learn</u>



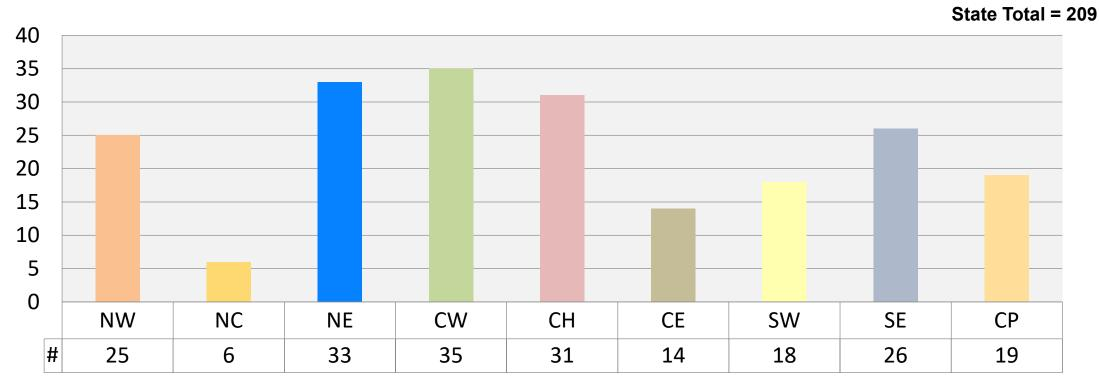
FFY 2022 Local Early Intervention Program Data



Indicator 5: Child Find Birth to 1



Number of infants and toddlers with Individual Family Service Plans (IFSPs) who receive the early intervention services



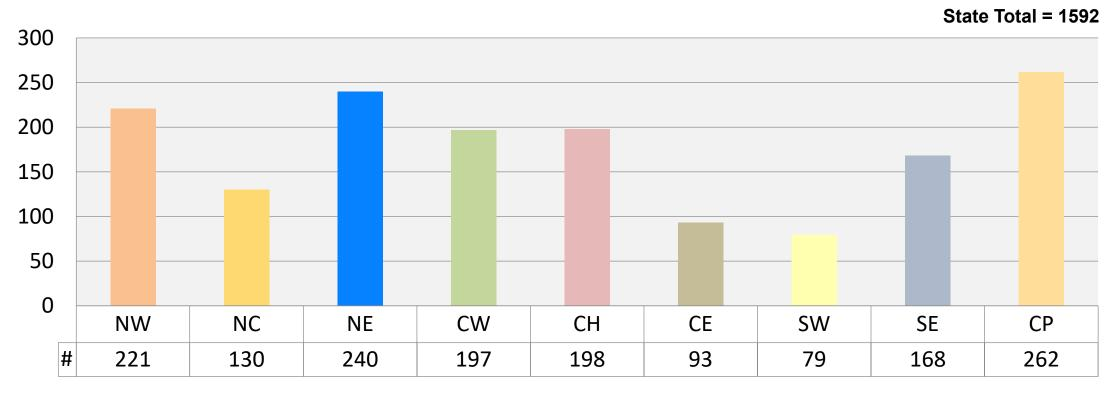
FFY 2022 Local Early Intervention Program Data



Indicator 6: Child Find Birth to 3



Number of infants and toddlers with Individual Family Service Plans (IFSPs) who receive the early intervention services



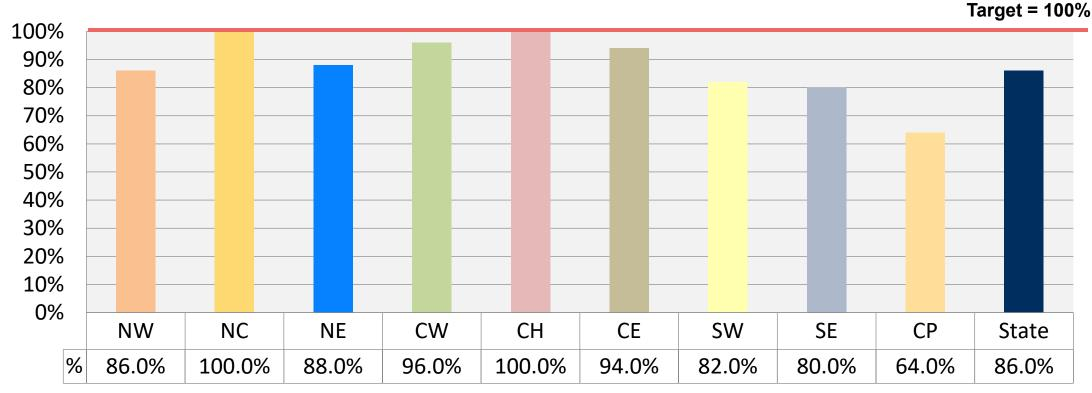
FFY 2022 Local Early Intervention Program Data



Indicator 7: Timely Referral to IFSP

COMPLIANCE

Percent of eligible infants and toddlers with IFSPs for whom an initial evaluation/ assessment and initial IFSP meeting were conducted within the 45-day timeline



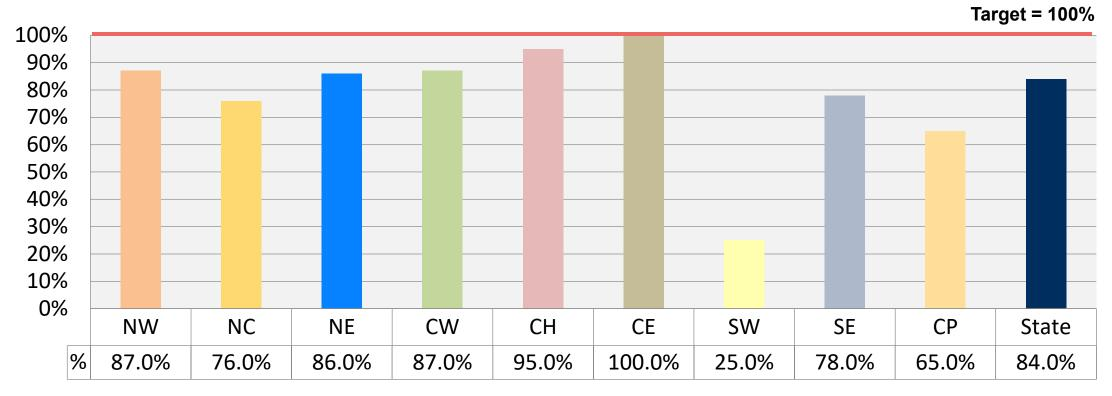
FFY 2022 Local Early Intervention Program Data



Indicator 8A: Transition Plan



Percent of toddlers with disabilities exiting Part C with a transition plan (steps and services on IFSP) developed at least 90 days before the toddler's third birthday



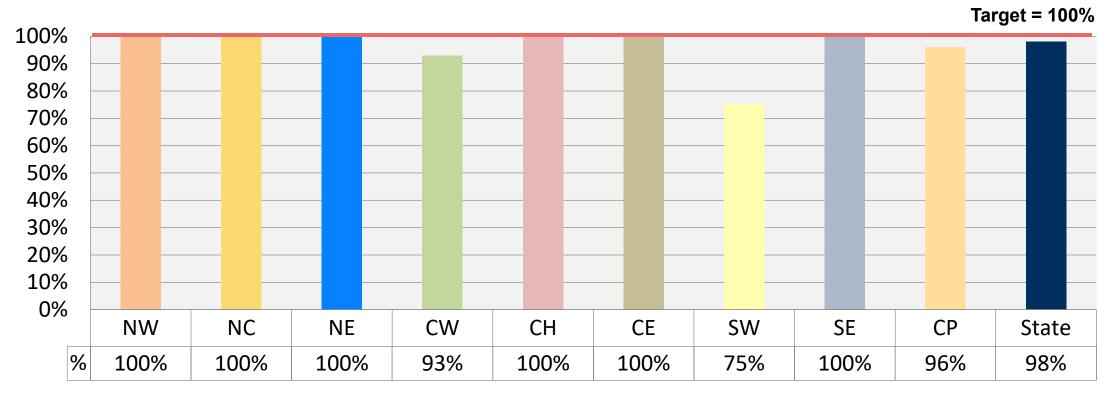
FFY 2022 Local Early Intervention Program Data



Indicator 8B: Transition Notification



Percent of toddlers with disabilities exiting Part C for whom the SEA and LEA where the toddler resides was notified at least 90 days before the toddler's third birthday



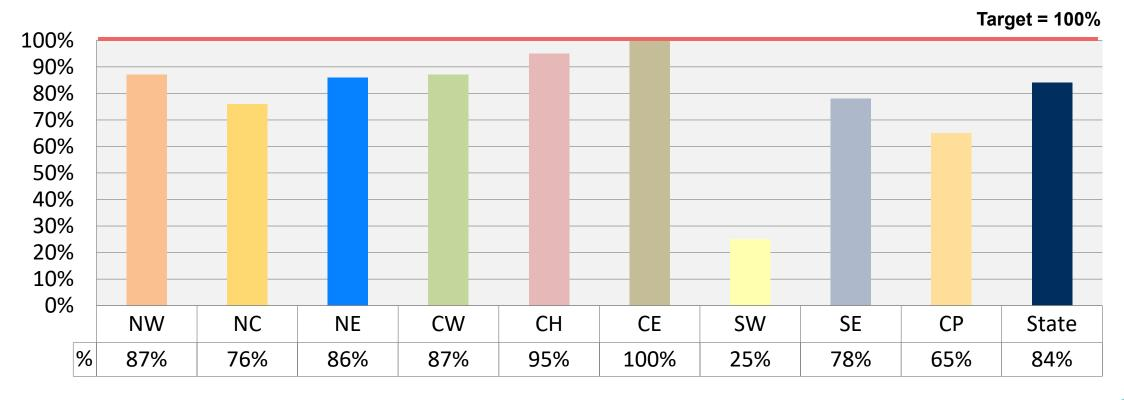
FFY 2022 Local Early Intervention Program Data



Indicator 8C: Transition Conference



Percent of toddlers with disabilities exiting Part C for whom a transition conference was conducted (invited parties) at least 90 days before the toddler's third birthday



FFY 2022 Local Early Intervention Program Data

