# 2024-2025 Respiratory Surveillance Report Week 50

Dec. 8 – Dec. 14, 2024

About our respiratory activity reporting

MSDH utilizes a variety of methods for tracking respiratory viral illness (influenza, COVID-19, RSV) in Mississippi. Syndromic surveillance data from participating hospitals and urgent care clinics provides trend data for visits related to influenza-like-illness (ILI), COVID-19-like-illness (CLI), and respiratory syncytial virus-like-illness (RSV-like-illness) over time. In addition to syndromic surveillance, MSDH uses sentinel surveillance for influenza and wastewater surveillance (in pilot state) for influenza and COVID-19.

Each year MSDH identifies sentinel healthcare providers across the state to report numbers of patients with ILI (fever of 100°F or higher AND cough and/or sore throat), in comparison to their total patients seen. These providers also collect specimens which are sent to the Mississippi Public Health Lab for multiplex testing (COVID-19, influenza, RSV) and further subtyping as indicated. This combination of data allows MSDH to identify local trends in ILI presentations and maintain surveillance of circulating influenza subtypes and COVID-19 variants.

Wastewater surveillance for respiratory viruses is a newer form of surveillance, and Mississippi is in the early phases of establishing its wastewater surveillance program for COVID-19 and influenza.

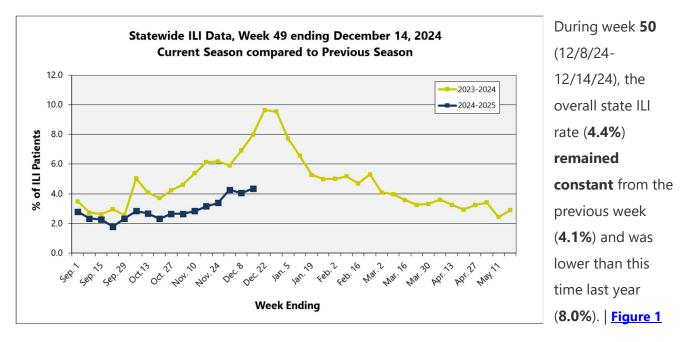
Information contained within this report is provisional and may change depending on additional reporting from sentinel providers and surveillance sources. The influenza reports represent only the distribution of flu in the state, not an actual count of all flu cases statewide.

## Content

- \* <u>State ILI Surveillance</u>
- Outbreaks
- \* Flu Testing Reports
- National and Mississippi Pediatric Mortality Surveillance
- \* National ILI Surveillance
- \* <u>State RSV Surveillance</u>
- ✤ <u>Appendix</u>
  - Figure 1 (Statewide ILI Data, Current Season compared to Previous Season)
  - Figure 2 (Percentage of ILI Cases by Age Group, Mississippi)
  - Figure 3 (State ILI Rates 2019-2024 (YTD))
  - Figure 4 (Comparison of the BioSense and Statewide ILI Rates)
  - <u>Figure 5</u> (Number of CLI and ILI Visits by week)
  - <u>Figure 6</u> (Number of Reported Influenza Outbreaks by Type and Subtype, Mississippi)

- 2024 2025 Influenza Season | Week 50 Respiratory Surveillance Report| Dec. 8 Dec. 14, 2024
  - <u>Figure 7</u> (Comparison of Statewide ILI Rate to Positive Influenza Isolates by Type and Subtype, Mississippi)
  - <u>Figure 8</u> (Comparison of Nationwide and Region 4 ILI Rates to Mississippi ILI Rates)
  - <u>Figure 9</u> (Percentage of Emergency Dept and Urgent Care Visits due to RSV)

#### **State ILI Surveillance**



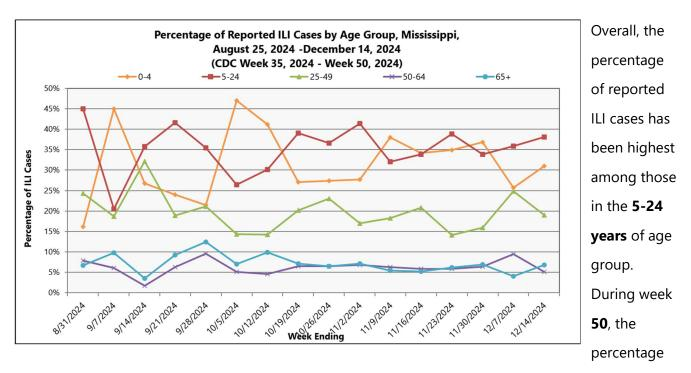
#### Total number of patients treated by sentinel providers in the last three weeks | Table 1

2024-2025 Influenza Season						
CDC Week	Week Ending	Number of reports received from Sentinel Providers	Total patients	ILI symptoms	ILI Rate (%)	
50	Dec. 14	77	13415	585	4.4	
49	Dec. 7	85	13804	560	4.1	
48	Nov. 30	90	12447	532	4.3	

During week **50**, four districts (2, 4, 5, and 6) had an increase in ILI activity, while one district (3) had a decrease. Four districts (1, 7, 8, and 9) remained about the same. *Information is provisional only and may change depending on additional reporting from sentinel providers.* | **Table 2** 

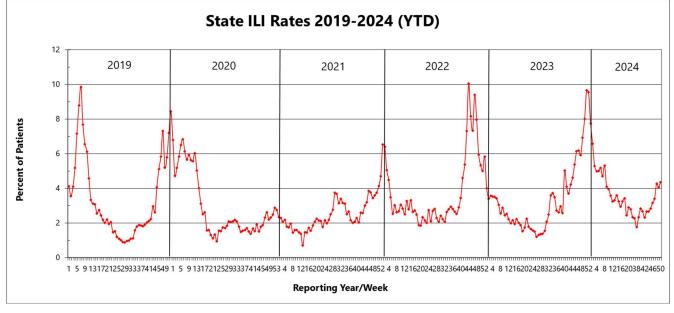


MSDH District ILI Rates (%) 2024-2025					
District	Week 49	Week 50			
State	4.1	4.4			
I	2.3	2.4			
II	9.5	10.6			
	11.5	9.0			
IV	4.0	6.3			
V	4.6	5.9			
VI	6.0	7.0			
VII	9.4	9.3			
VIII	1.9	1.9			
IX	2.5	2.0			



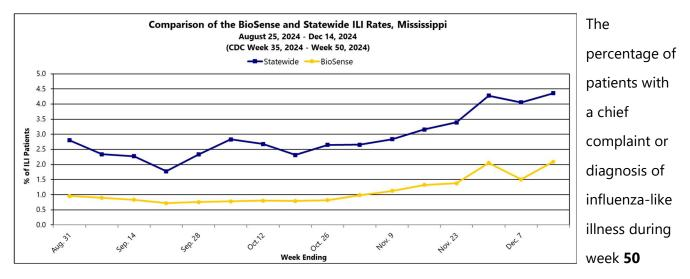
of ILI cases in the 0-4, 5-24, and 65+ years of age groups increased. The percentage of ILI cases decreased in the 25-49 and 50-64 years of age groups when compared to the previous week. | Figure 2





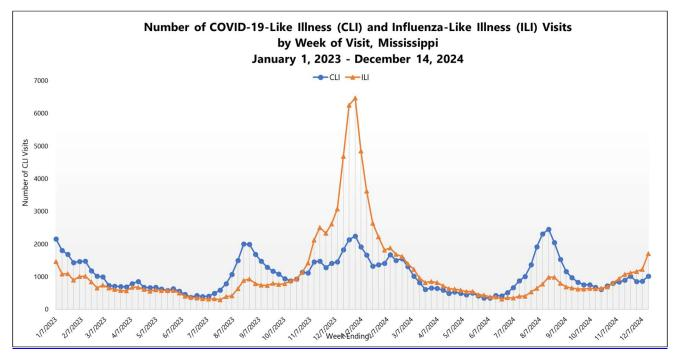
### Syndromic Surveillance

The Mississippi State Department of Health also collects syndromic surveillance data through the CDC BioSense Platform. This data is comprised of chief complaints and diagnosis codes and is submitted electronically by participating hospitals and clinics throughout the state in near real-time. The BioSense data is an additional tool to monitor influenza activity in Mississippi.



increased when compared to the previous week while the statewide ILI rate remained constant. |

#### Figure 4



The percentage of patients with a chief complaint or diagnosis of COVID-like illness during week **50** remained constant when compared to the previous week and remains slightly lower than influenza-like illnesses. | <u>Figure 5</u>

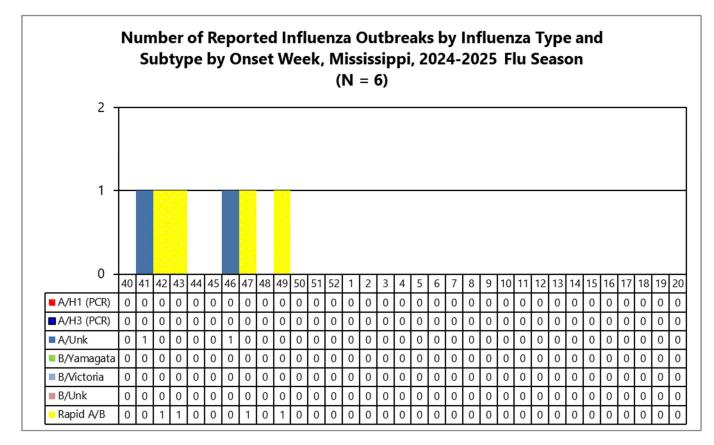
#### **Outbreaks**

Outbreaks are reportable in Mississippi as a Class 1A event and must be reported by telephone within **24 hours** of first knowledge or suspicion to the Mississippi State Department of Health. For more information on reportable diseases and conditions, please refer to the <u>MSDH List of Reportable Diseases and Conditions</u>.

Between week 40 (ending October 5, 2024) and week 50 (week ending December 14, 2024), seven outbreaks were reported to MSDH. MSDH investigates all reported outbreaks, and complete information is available for six of the seven outbreaks. Two were attributed to an influenza A virus, unknown subtype, and four to Rapid A/B.

Through week 50, within the reported outbreaks, the overall vaccination rate among facility residents was 19%, and among staff members, 15%. In addition, the percentage of residents that were ill due to influenza was 10%, and among staff members, 2%. The percentage of residents that were hospitalized due to influenza was 3%, and among staff members, 0%.

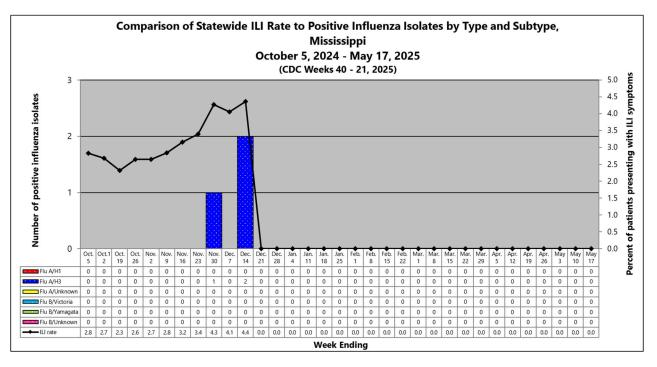
Influenza outbreaks have occurred in the following county: Adams (1), Itawamba (1) Lowndes (1), Pontotoc (1), Rankin (3) | Figure 6



For additional information on infection control measures in health care facilities and managing influenza outbreaks in long-term care facilities, please refer to the CDC's webpages: <u>https://www.cdc.gov/flu/professionals/infectioncontrol/index.htm</u> and <u>https://www.cdc.gov/flu/professionals/infectioncontrol/ltc-facility-guidance.htm</u>, respectively.

2024 – 2025 Influenza Season | Week 50 Respiratory Surveillance Report| Dec. 8 – Dec. 14, 2024 Flu Testing Reports

Since week 43 (week ending November 30, 2024), three laboratory confirmed influenza samples have been identified by the MSDH Public Health Laboratory. All three were identified as influenza A/H3.



The influenza cases were identified from the following counties: Hinds (3). | Figure 7

National and Mississippi Pediatric Mortality Surveillance

Nationally, **four** influenza-associated pediatric deaths occurring in the 2024-2025 season have been reported to CDC. Two deaths were associated with influenza A virus (not subtyped), one death was associated with influenza A(H3) virus, and one death was associated with influenza B virus (not subtyped).

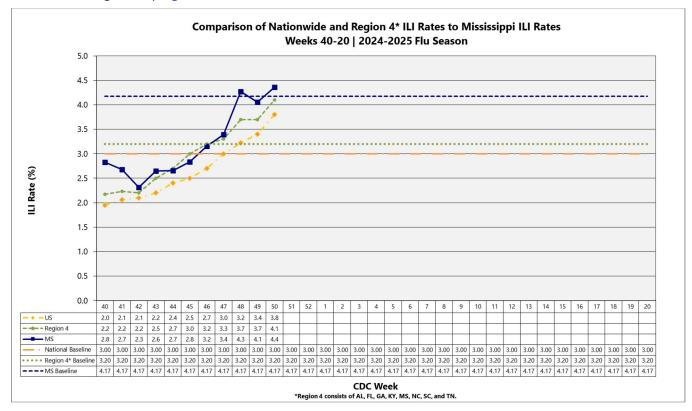
Mississippi has had **no** influenza-associated pediatric deaths reported during this influenza season.

For additional information on influenza-associated pediatric deaths, please refer to the CDC's FluView.

#### National ILI Surveillance

During week **50**, influenza activity **remained stable** in the United States. 3.8% of patients reported through ILINet presented with ILI symptoms. This was comparable to week 49 and is above the national baseline (2.9%).

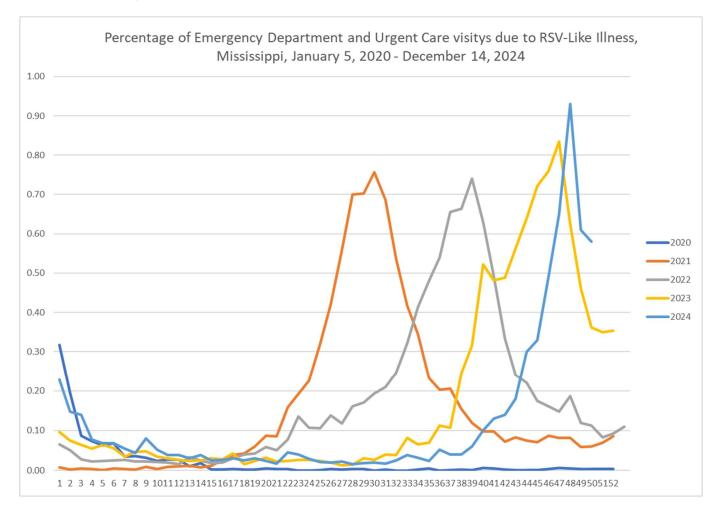
Region 4's ILI rate (Southeast) remained stable when compared to the previous week. Mississippi is included in Region 4. | Figure 8



For additional information on flu activity nationwide, please refer to the CDC's website: <u>http://www.cdc.gov/flu/weekly/fluactivitysurv.htm</u>.

#### State RSV Surveillance

Respiratory Syncytial Virus (RSV), or Human Orthopneumovirus, is the primary cause of infant hospitalization in the United States due to its' highly contagious nature. RSV creates respiratory tract infections and typically exhibits cold-like symptoms quite similar to COVID, which can make it hard to decipher. Infants and adults 65 years and older are most susceptible to RSV.

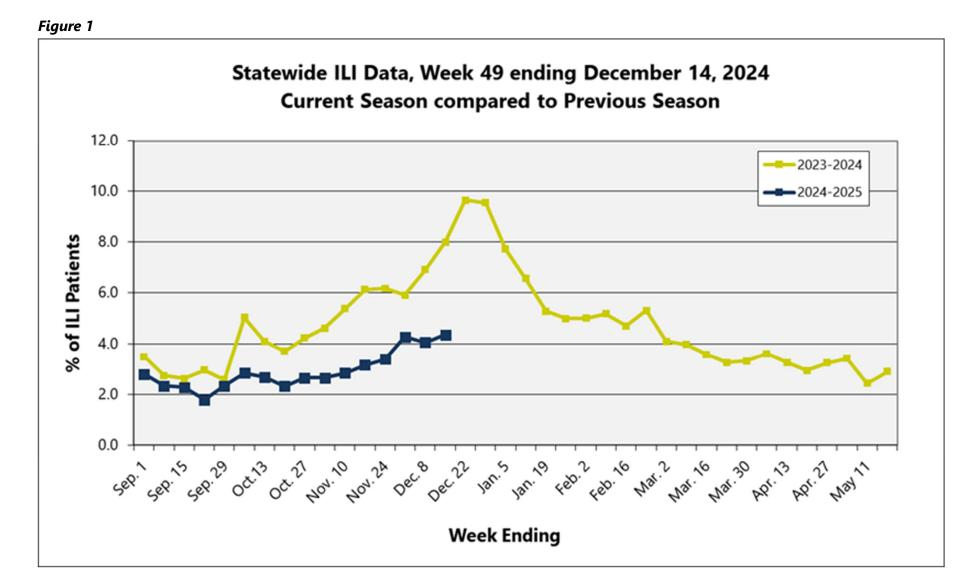


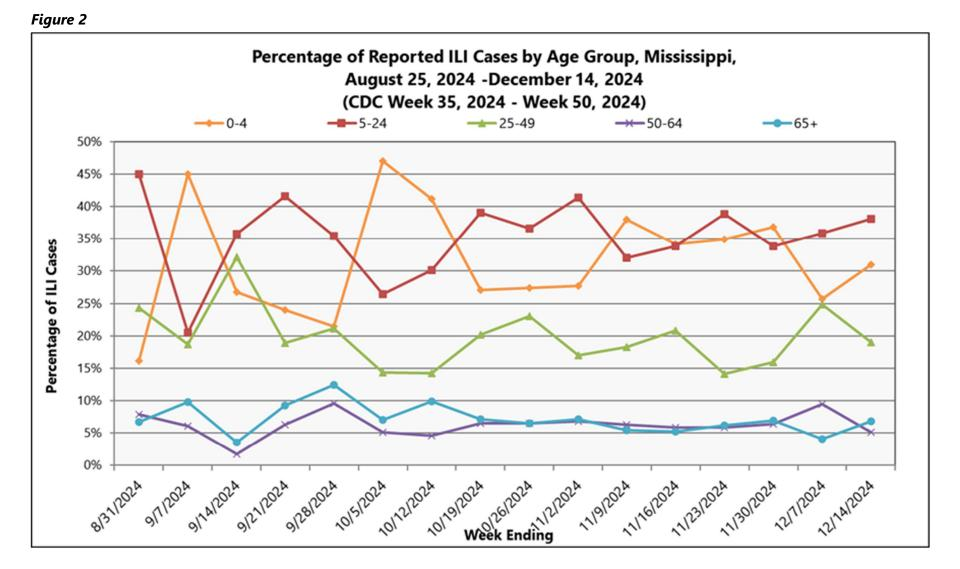
The percentage of patients with a chief complaint or diagnosis of RSV during week **50** remained constant when compared to the previous week. | <u>Figure 9</u>

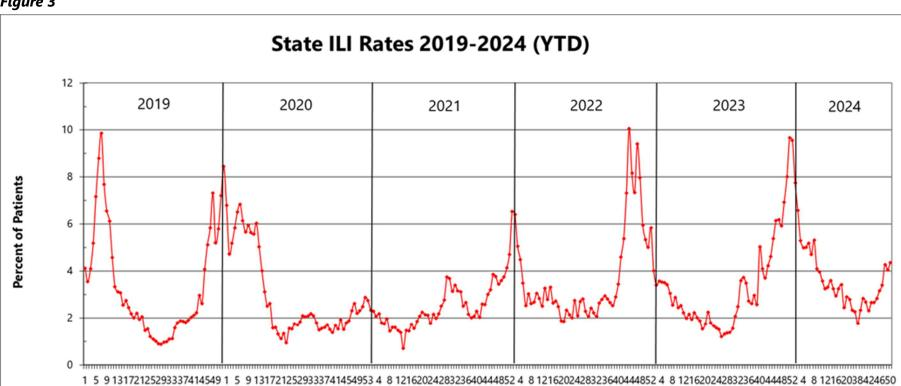
Additional influenza information:

Centers for Disease Control and Prevention	http://cdc.gov/flu/
Centers for Disease Control and Prevention FluView	http://www.cdc.gov/flu/weekly/
MSDH Flu	http://msdh.ms.gov/msdhsite/ static/14,0,199.html
World Health Organization FluNet	https://www.who.int/tools/flunet/flunet-summary

# Appendix







**Reporting Year/Week** 





