Leake County Weekly COVID-19 Snapshot

Week Ending October 9, 2021

Total Cases	Total Deaths	Total Incidence (cases per 100,000)	*Test Positivity Rate
4062	87	17826.7	7.2% (9/22-10/5)

**Total Cases and Deaths, Through October 9, 2021

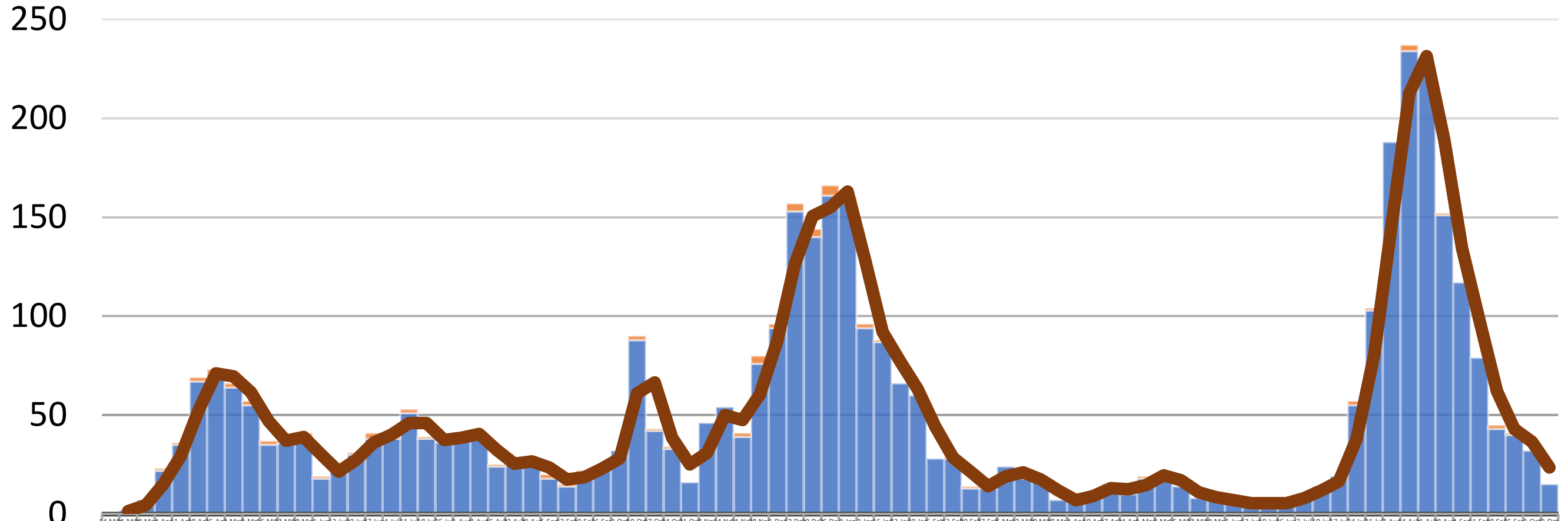

	14-Mar	21-Mar	28-Mar	4-Apr	11-Apr	18-Apr	25-Apr	2-May	9-May	16-May	23-May	30-May	6-Jun	13-Jun
Deaths	1	0	0	1	1	2	4	2	2	2	1	2	1	0
Cases	0	2	7	22	35	67	69	64	55	35	36	39	18	24
Totals	1	2	7	23	36	69	73	66	57	37	37	41	19	24

	20-Jun	27-Jun	4-Jul	11-Jul	18-Jul	25-Jul	1-Aug	8-Aug	15-Aug	22-Aug	29-Aug	5-Sep	12-Sep	19-Sep
Deaths	1	3	1	2	1	0	2	2	1	1	2	2	1	2
Cases	30	38	38	51	38	36	39	38	24	25	25	18	14	20
Totals	31	41	39	53	39	36	41	40	25	26	27	20	15	22

	26-Sep	3-Oct	10-Oct	17-Oct	24-Oct	31-Oct	7-Nov	14-Nov	21-Nov	28-Nov	5-Dec	12-Dec	19-Dec	26-Dec
Deaths	0	0	2	1	1	0	0	0	2	4	2	4	4	5
Cases	24	32	88	42	33	16	46	54	39	76	94	153	140	161
Totals	24	32	90	43	34	16	46	54	41	80	96	157	144	166

	2-Jan	9-Jan	16-Jan	23-Jan	30-Jan	6-Feb	13-Feb	20-Feb	27-Feb	6-Mar	13-Mar	20-Mar	27-Mar	3-Apr
Deaths	2	2	1	0	0	0	1	1	1	0	0	0	0	0
Cases	158	94	87	66	60	28	28	13	13	24	18	17	7	7
Totals	160	96	88	66	60	28	29	14	14	24	18	17	7	7

	10-Apr	17-Apr	24-Apr	1-May	8-May	15-May	22-May	29-May	5-Jun	12-Jun	19-Jun	26-Jun	3-Jul	10-Jul
Deaths	0	0	0	1	0	0	0	0	0	0	0	0	2	0
Cases	11	15	10	18	20	14	8	9	5	6	5	6	8	14
Totals	11	15	10	19	20	14	8	9	5	6	5	6	10	14

	17-Jul	24-Jul	31-Jul	7-Aug	14-Aug	21-Aug	28-Aug	4-Sep	11-Sep	18-Sep	25-Sep	2-Oct	9-Oct
Deaths	0	2	1	0	3	1	1	0	0	2	1	0	0
Cases	19	55	103	188	234	225	151	117	79	43	40	32	15
Totals	19	57	104	188	237	226	152	117	79	45	41	32	15

Total Cases, By Age
Past 6 Weeks

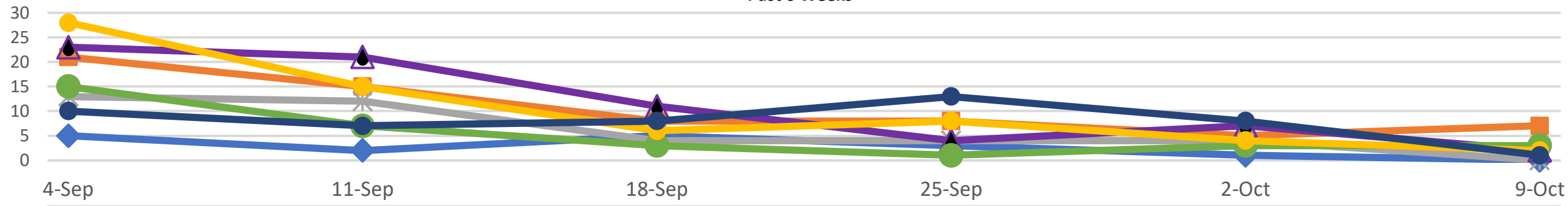

	4-Sep	11-Sep	18-Sep	25-Sep	2-Oct	9-Oct
0-4	5	2	5	3	1	0
5-17	21	15	8	8	5	7
18-24	13	12	4	4	4	0
25-39	23	21	11	4	7	2
40-49	15	7	3	1	3	3
50-64	28	15	6	8	4	2
65+	10	7	8	13	8	1

0-4 | 5-17 | 18-24 | 25-39 | 40-49 | 50-64 | 65+

Total Cases, By Race
Past 6 Weeks

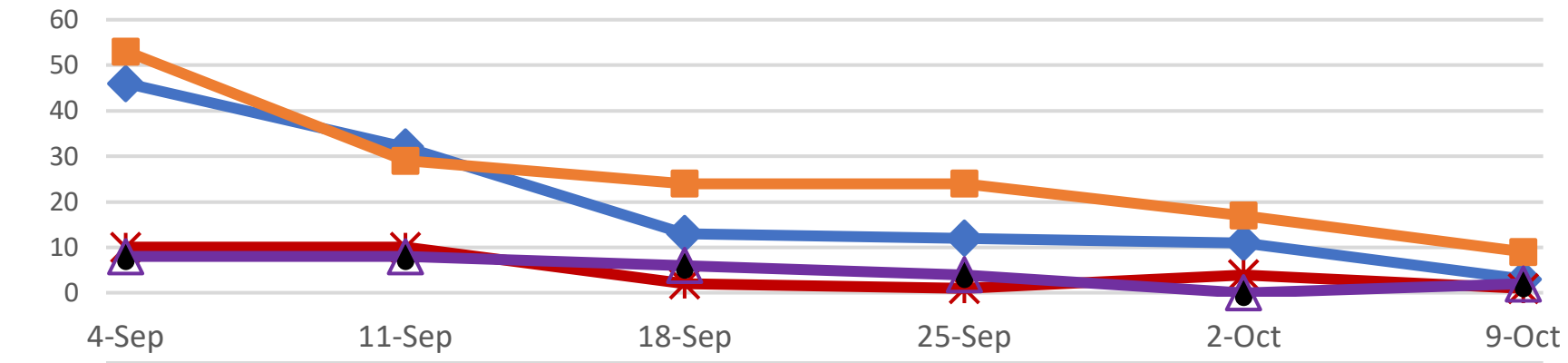

	4-Sep	11-Sep	18-Sep	25-Sep	2-Oct	9-Oct
Black	46	32	13	12	11	3
White	53	29	24	24	17	9
Other	10	10	2	1	4	1
Unknown	8	8	6	4	0	2

Black | White | Other | Unknown

10/3/2021 – 10/9/2021

# Cases via Suspected Community Transmission	15
# Cases via Outbreaks	0

Outbreak Explanation

During the week of 10/3-10/9, there were no cases/patients associated with an outbreak.

COVID-19-Like Illness (CLI) Visits
Leake County, Mississippi
Jan. 04, 2020 - Oct. 09, 2021

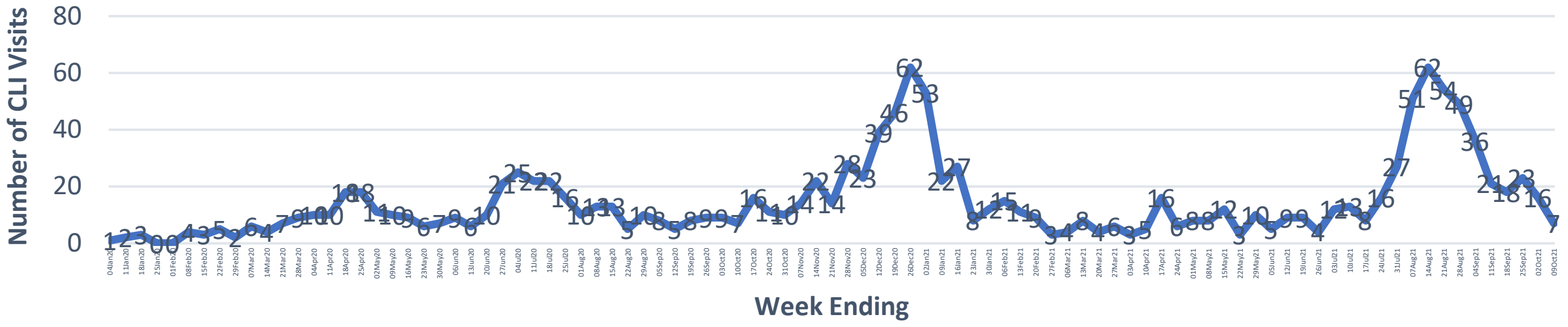

*Counties with test percent positivity <5.0% or with <20 tests in past 14 days: Green; test percent positivity 5.0%-10.0% or with <500 tests and <2000 tests/100k and >10% positivity over 14 days: Yellow; >10.0% and not meeting the criteria for "Green" or "Yellow": Red. Test positivity is rounded to the nearest tenth of a percent before classifying. Reference: Centers for Medicare and Medicaid Services

**Provisional Data: Illnesses occurring during the last two weeks may not yet have been reported and/or represented.