Sunflower County Weekly COVID-19 Snapshot

Week Ending February 12, 2022

Total Cases	Total Deaths	Total Incidence (cases per 100,000)	*For the current COVID-19 County-Level of Community Transmission, see below
5700	116	22700.1	

**Total Cases and Deaths, Through February 12, 2022

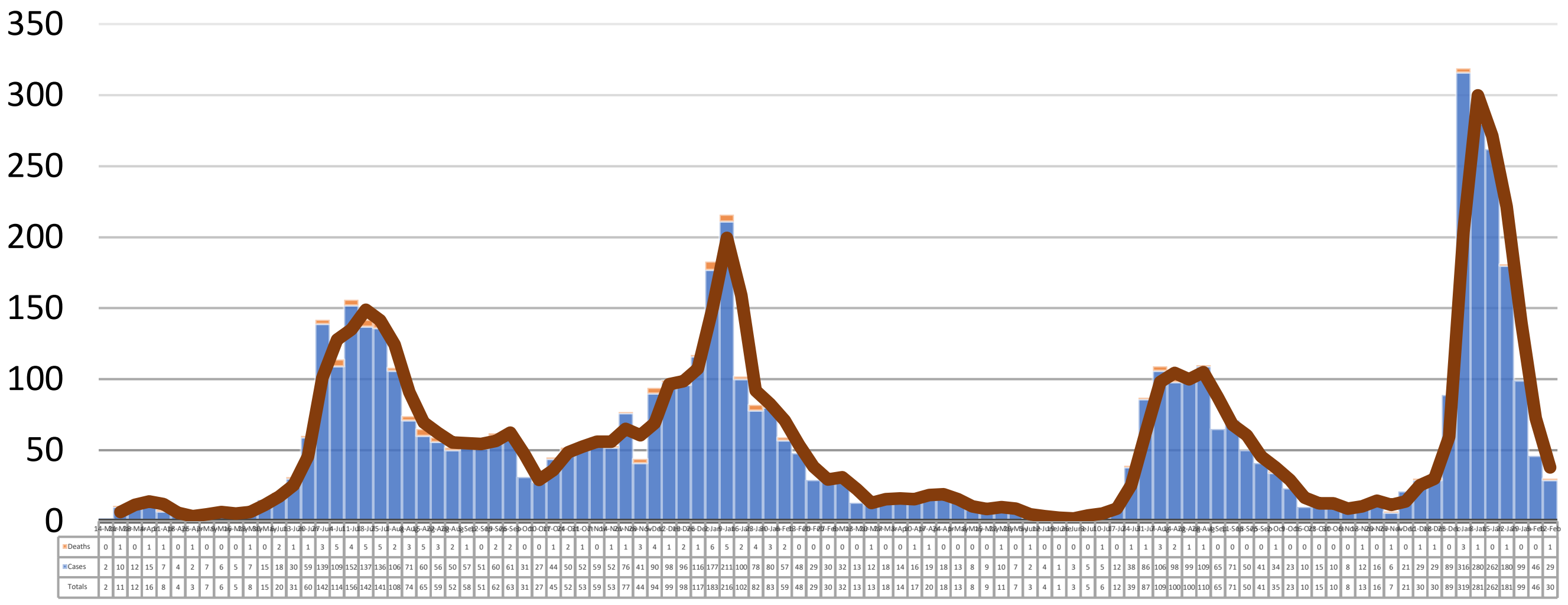

Total Cases, By Age
Past 6 Weeks

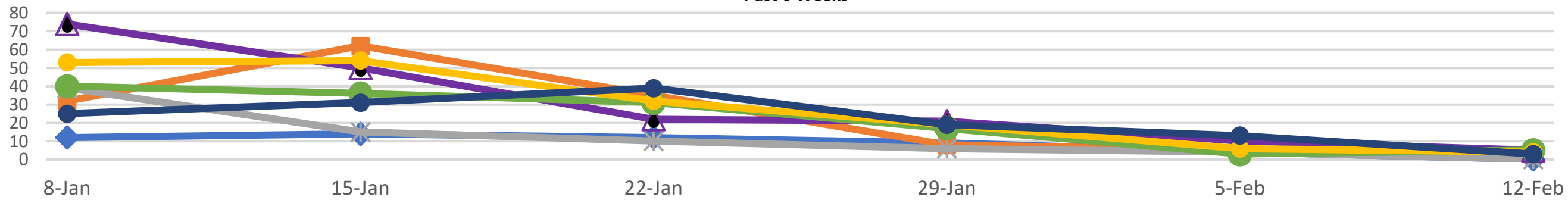

	8-Jan	15-Jan	22-Jan	29-Jan	5-Feb	12-Feb
0-4	12	14	12	9	4	0
5-17	32	62	35	8	5	3
18-24	39	15	10	6	4	0
25-39	74	50	22	21	10	5
40-49	40	36	31	17	3	5
50-64	53	54	32	19	6	4
65+	25	31	39	19	13	3

Total Cases, By Race
Past 6 Weeks

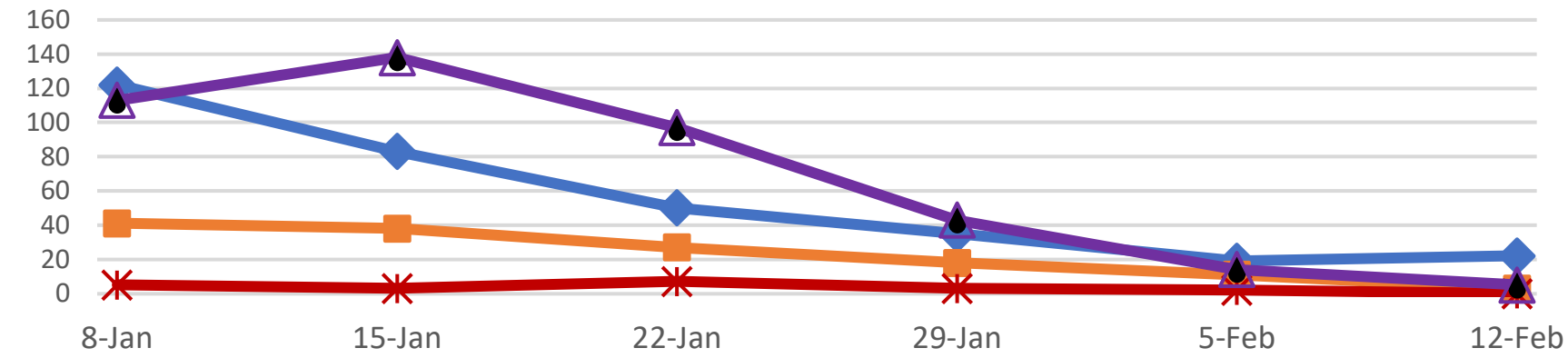

	8-Jan	15-Jan	22-Jan	29-Jan	5-Feb	12-Feb
Black	122	83	50	35	19	22
White	41	38	27	18	11	3
Other	5	3	7	3	2	0
Unknown	113	138	97	43	14	5

2/6/2022 – 2/12/2022

# Cases via Suspected Community Transmission	30
# Cases via Outbreaks	0

Outbreak Explanation

During the week of 2/6-2/12, there were no cases/patients associated with an outbreak.

COVID-19-Like Illness (CLI) Visits
Sunflower County, Mississippi
Jan. 04, 2020 - Feb. 12, 2022

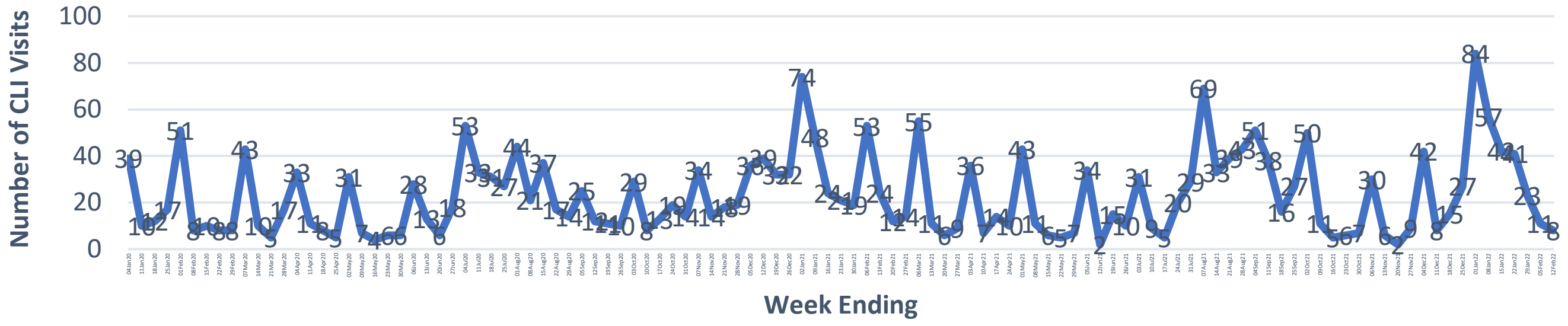

*Website Link for COVID-19 County-Level Community Transmission Rates:
https://covid.cdc.gov/covid-data-tracker/#county-view