Madison County Weekly COVID-19 Snapshot

Week Ending November 13, 2021

Total Cases	Total Deaths	Total Incidence (cases per 100,000)	*For the current COVID-19 County-Level of Community Transmission, see below
14,819	282	13944.4	

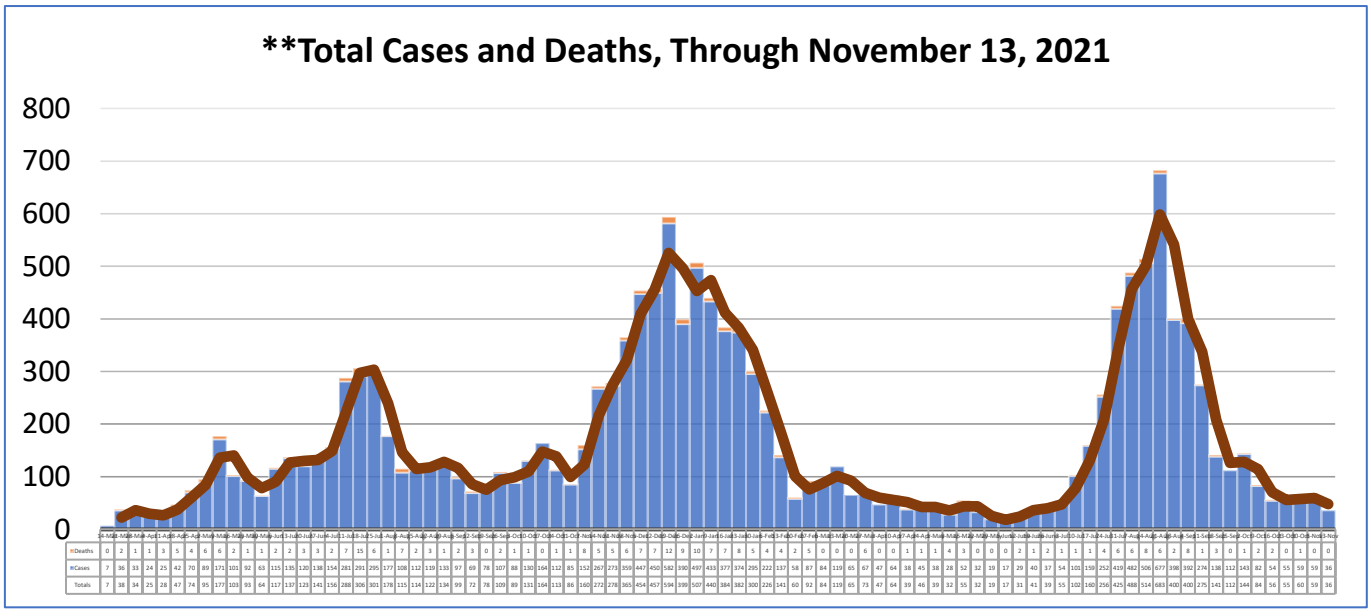

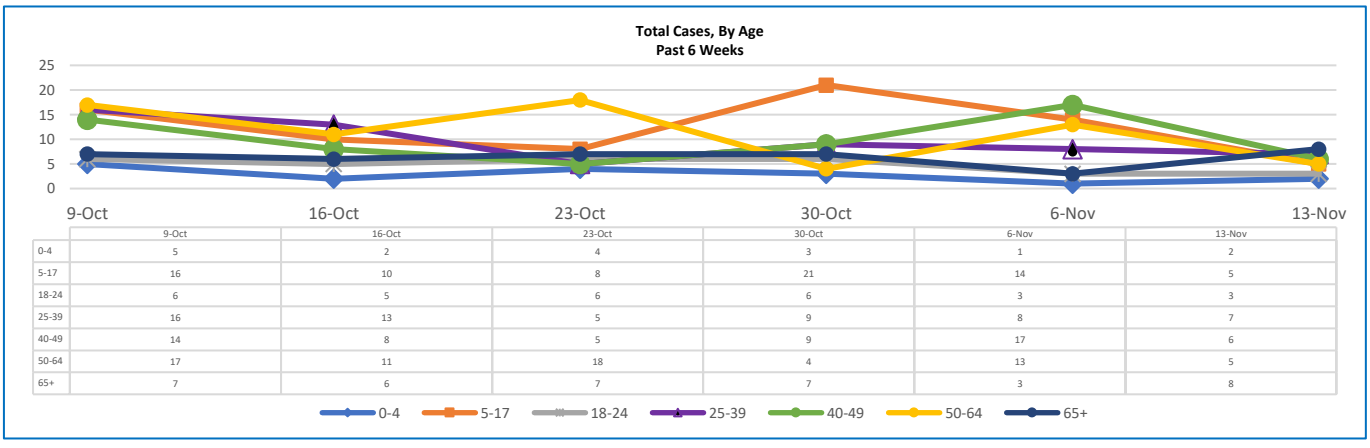

	9-Oct	16-Oct	23-Oct	30-Oct	6-Nov	13-Nov
0-4	5	2	4	3	1	2
5-17	16	10	8	21	14	5
18-24	6	5	6	6	3	3
25-39	16	13	5	9	8	7
40-49	14	8	5	9	17	6
50-64	17	11	18	4	13	5
65+	7	6	7	7	3	8

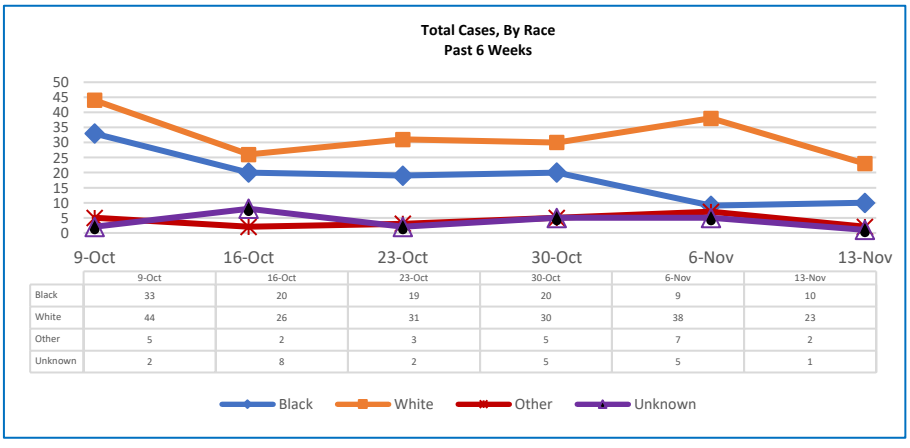

	9-Oct	16-Oct	23-Oct	30-Oct	6-Nov	13-Nov
Black	33	20	19	20	9	10
White	44	26	31	30	38	23
Other	5	2	3	5	7	2
Unknown	2	8	2	5	5	1

11/7/2021 – 11/13/2021

# Cases via Suspected Community Transmission	36
# Cases via Outbreaks	0

Outbreak Explanation

During the week of 11/7-11/13, there were no cases/patients associated with an outbreak.

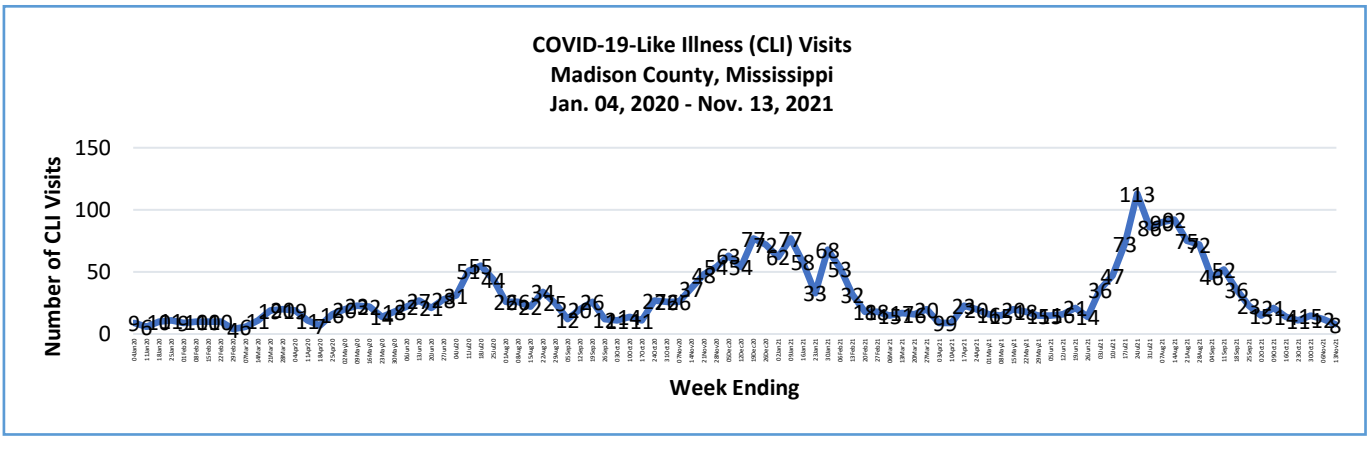

*Website Link for current COVID-19 County-Level of Community Transmission: https://covid.cdc.gov/covid-data-tracker/#county-view