ADAMS COUNTY WEEKLY COVID-19 SNAPSHOT

WEEK ENDING JULY 24, 2021

Total Cases	Total Deaths	Total Incidence (cases per 100,000)	*Test Positivity Rate
3352	87	10921.1	23.9% (7/7-7/20)

**Total Cases and Deaths, Through July 17, 2021

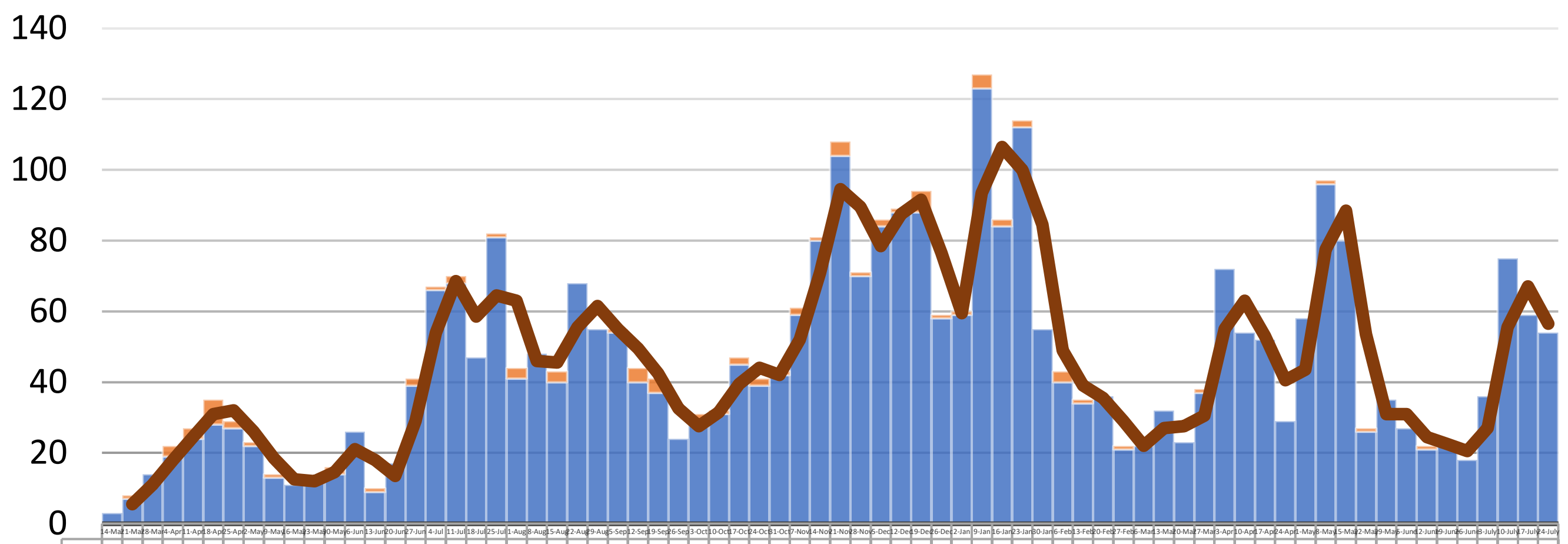

	14-Mar	21-Mar	28-Mar	4-Apr	11-Apr	18-Apr	25-Apr	2-May	9-May	16-May	23-May	30-May	6-Jun	13-Jun	20-Jun	27-Jun	4-Jul	11-Jul	18-Jul	20-Jul	25-Jul

	14-Mar	21-Mar	28-Mar	4-Apr	11-Apr	18-Apr	25-Apr	2-May	9-May	16-May	23-May	30-May	6-Jun	13-Jun	20-Jun	27-Jun	4-Jul	11-Jul	18-Jul	25-Jul	1-Aug	8-Aug	15-Aug	22-Aug	29-Aug
Deaths	0	1	0	3	3	7	2	1	1	0	0	2	0	1	0	2	1	2	0	1	3	0	3	0	0
Cases	3	7	14	19	24	28	27	22	13	11	13	14	26	9	17	39	66	68	47	81	41	48	40	68	55
Totals	3	8	14	22	27	35	29	23	14	11	13	16	26	10	17	41	67	70	47	82	44	48	43	68	55

	5-Sep	12-Sep	19-Sep	26-Sep	3-Oct	10-Oct	17-Oct	24-Oct	31-Oct	7-Nov	14-Nov	21-Nov	28-Nov	5-Dec	12-Dec	19-Dec	26-Dec	2-Jan	9-Jan	16-Jan	23-Jan	30-Jan	6-Feb	13-Feb
Deaths	1	4	4	0	2	1	2	2	1	2	1	4	1	2	1	6	1	1	4	2	2	0	3	1
Cases	54	40	37	24	29	31	45	39	42	59	80	104	70	84	88	88	58	59	123	84	112	55	40	34
Totals	55	44	41	24	31	32	47	41	43	61	81	108	71	86	89	94	59	60	127	86	114	55	43	35

	20-Feb	27-Feb	6-Mar	13-Mar	20-Mar	27-Mar	3-Apr	10-Apr	17-Apr	24-Apr	1-May	8-May	15-May	22-May	29-May	5-June	12-June	19-June	26-June	3-July	10-July	17-July	24-July
Deaths	0	1	0	0	0	1	0	0	0	0	0	1	0	1	0	0	1	1	0	0	0	0	0
Cases	36	21	22	32	23	37	72	54	52	29	58	96	80	26	35	27	21	22	18	36	75	59	54
Totals	36	22	22	32	23	38	72	54	52	29	58	97	80	27	35	27	22	23	18	36	75	59	54

Total Cases, By Age
Past 6 Weeks

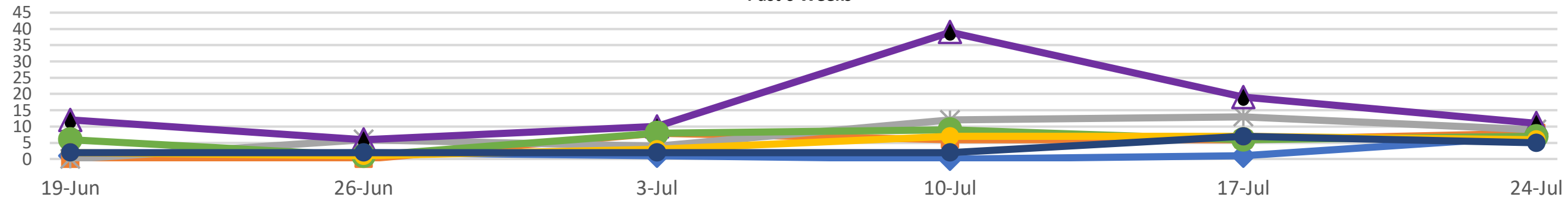

	19-Jun	26-Jun	3-Jul	10-Jul	17-Jul	24-Jul
0-4	1	2	1	0	1	7
5-17	0	0	8	6	6	8
18-24	0	6	4	12	13	9
25-39	12	6	10	39	19	11
40-49	6	1	8	9	6	7
50-64	2	1	3	7	7	6
65+	2	2	2	2	7	5

0-4 5-17 18-24 25-39 40-49 50-64 65+

Total Cases, By Race
Past 6 Weeks

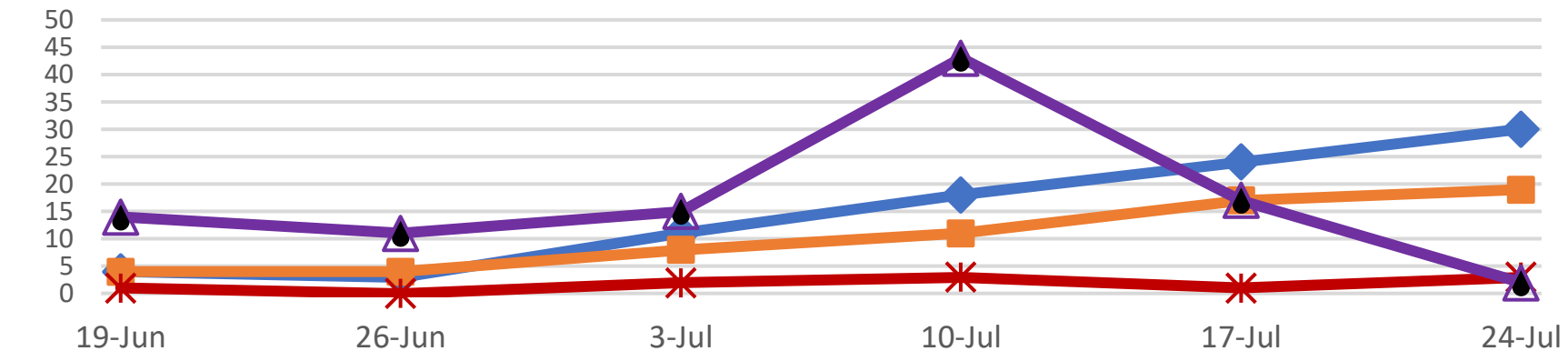

	19-Jun	26-Jun	3-Jul	10-Jul	17-Jul	24-Jul
Black	4	3	11	18	24	30
White	4	4	8	11	17	19
Other	1	0	2	3	1	3
Unknown	14	11	15	43	17	2

Black White Other Unknown

7/18/2021 – 7/24/2021	
# Cases via Suspected Community Transmission	54
# Cases via Outbreaks	0

Outbreak Explanation

During the week of 7/18-7/24, there were no cases/patients associated with an outbreak.

COVID-19-Like Illness (CLI) Visits
Adams County, Mississippi
Jan. 04, 2020 - July 24, 2021

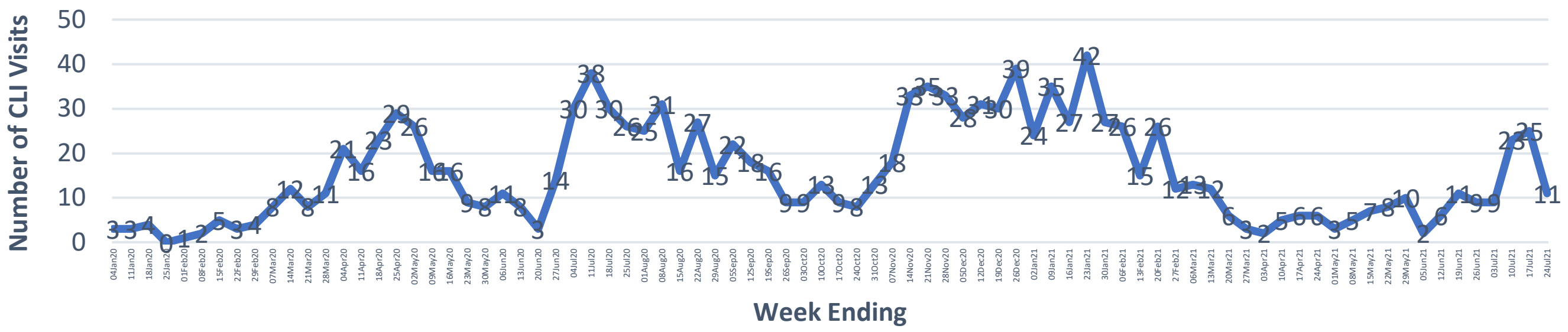

*Counties with test percent positivity <5.0% or with <20 tests in past 14 days: Green; test percent positivity 5.0%-10.0% or with <500 tests and <2000 tests/100k and >10% positivity over 14 days: Yellow; >10.0% and not meeting the criteria for "Green" or "Yellow": Red. Test positivity is rounded to the nearest tenth of a percent before classifying. Reference: Centers for Medicare and Medicaid Services

**Provisional Data: Illnesses occurring during the last two weeks may not yet have been reported and/or represented.